LD51

○ (350) (500) (700) (IP67) **F** (II)

Miniature Surface Mounted Adjustable LED Spotlight

Data sheet - Page 1



LD51 is a miniature IP67 rated, surface mounted, adjustable LED spotlight. The high power LED is focussed with a range of optics that offer excellent beam shape in various angles. It is machined from high quality machined components with a range of accessories making it ideal for both interior and exterior projects.

Key Features

- LED and lens assembly recessed within a black anodised body for reduced glare
- Optional glare cowl accessory can be rotated to hide glare from selected angles
- Lockable tilt mechanism
- Ground spike accessory for garden/planter lighting
- Typical 93 CRI in 3000K warm white
- High efficiency optics available
- Integral anti wicking barrier increases protection against moisture ingress due to incorrect IP rated cable connections
- Range of finishes available
- Available with Switch, 0-10V, DMX, Dali or Mains dimmable drivers





Specification

Applications

Beam Angles

LED type

1 x Cree XPG

Colour temperature	2700K / 3000K			5000K		
Drive Current (mA)	350	500	700	350	500	700
LED power* (W)	1.2W	1.7W	2.4W	1.2W	1.7W	2.4W
CRI (typical)	93	93	93	75	75	75
Forward voltage (V)100	3.0V	3.2V	3.4V	3.0V	3.2V	3.4V
Delivered lumens (L100)	72	95	119	112	147	184
Lumens per circuit watt**	60	56	50	93	87	77

LED lifetime (to 70% lumen maintenance)	50,000hrs at a max ambient temperature of 35°C (if specifying fitting in ambient temperatures of up to 45°C run at 500mA max, LD51-500)
Materials	Anodised aluminium body with stainless steel fixing bracket. Optional stainless steel ground spike and anodised aluminium cowl
Glass	3mm thick borosilicate
Wiring	Comes pre-wired with 2 core 500mm lead, can be specified with up to 10m at extra cost
IP rating	IP67

*LED wattage includes losses associated with using an 85% efficient driver **data shown allows for an ambient temperature of 35°C

LightGraphix Creative Lighting Solutions

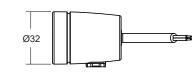
LD51

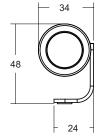
Miniature Surface Mounted Adjustable LED Spotlight

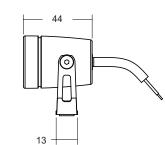


Data sheet - Page 2

Dimensions and Accessories

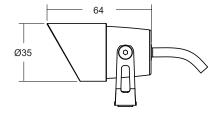






/CO - Anti Glare Cowl

rotated to hide glare.

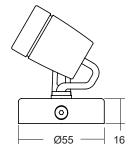


/SMB - Surface Mount Base

/GS - Ground Spike

The ground spike is manufactured out of stainless steel and then painted to match the LD51 body. The standard length is 250mm.

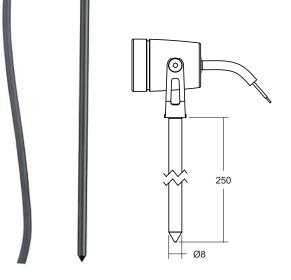




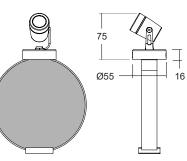


The tree strap allows the LD51 to grip a trunk when tightened. A tilt adjustment of 10deg can be achieved towards the tree to provide a vertical beam.

With the aid of an O-ring the cowl is securely fitted to the LD51. This allows it to be







Trunk measurements: 1400mm circumference Ø450 maximum diameter

(700 mA)

(IP67)

 $\langle \mathbb{D} \rangle$

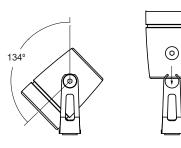
F

Data sheet - Page 3

LD51

Miniature Surface Mounted Adjustable LED Spotlight

Pivot Bracket





Photometric files are included in the design pack which can be downloaded from the LD51 product page on the website.

(350 mA) (500 mA

Order Codes and Options

Product code LED Lens Accessories Fin LD51 - 350 - 500 - 700 Example: LD51-700 / LW30 / MB / CO / GS / Black	iish
Product codes with output options	
1.2W LED 350mA	LD51-350
1.7W LED 500mA	LD51-500
2.4W LED 700mA	LD51-700
LED colour options	Suffix
Extra Warm White (2700K)	/LW27
Warm White (3000K)	/LW30
Cool White (5000K)	/LW50
Blue	/LB
Green	/LG
Red	/LR
Amber	/LA
Beam / lens angle options	
12° narrow spot	/NB
31° medium spot	/MB
48° wide spot	/WB
36° x 12° oval beam	/OB
Fixing methods and accessories	
Cowl	/CO
Ground spike (250mm as standard)	/GS
Surface mount base	/SMB
Tree strap	/TS
Paint finish options	
Silver / black / white (RAL 9016) / Ral finish	
(please see our finishes guide for bronze and other wet spary finishes)	
Use with 350mA, 500mA or 700mA constant current LED drivers	
For our complete range of LED drivers please download the data sheet from the section at www.lightgraphix.co.uk	e downloads



Data sheet issued: 27 July 2016